
LOOKBOOK SPRING 2020





The three most beautiful words in the English language to an interior designer are "Make It Yours." Interior design is the ultimate form of self-expression. It tells a story, elicits emotion and creates a mood. It communicates who you are, where you've been and what you value. And of the 7 billion people living on this planet there has never been and never will be someone exactly the same. At Vanguard we celebrate the individual. This is manifested in the myriad of options we offer — providing designers a toolkit for creating one-of-a-kind furniture that reflects your style and your client's personality. It is far more complex and requires much more creativity and training than pairing wines or picking the right shoes for an outfit. It is why the 600 associates at Vanguard have so much genuine respect for the talent you bring.

In a world where most manufacturers are mass-producing commodities, waiting for underserved consumers to click on a photo to furnish their cookie-cutter homes, aren't you glad the two of us are not in that business?

We depend on your creativity, taste and panache. We bench-make your designs to order one at a time by hand. Your name is prominently displayed on every production ticket. Our upholstery craftsmen have you in mind as they hand tie springs, pull button tufts or apply nail heads. In our finishing room, our craftspeople imagine the room in which the case will be placed and take extreme care in finishing it to order, getting the color, texture, and sheen precisely right. Again, one at a time by hand.

They say that good things come to those who wait. But you don't have to wait for long. This year our average lead time for custom upholstery was 21.75 days. Case goods was just under 28 days. For something designed and crafted to last for generations, it's definitely worth getting exactly what you want.

Thank you for your partnership and your trust in us. Together we make a great team!

Andy Bray, President



• OPPOSITE PAGE AND ABOVE. Soleil Spot Table P558E-US. (H 22 Diameter 18) Finish: Stone White. Donya Bench V1150-BE. (W 70 D 25.25 H 26) Fabric: Worthy Snow. Finish: Arles.





◆ ABOVE. Baja Console P775S-EP. (W 60 D 16 H 32) Finish: Pebble Path. Abaca Rope. White Bronze Ferrules. Aubree Hexagon Waterfall Skirt Ottomans V499W-OT (2). (W 18.5 D 18.5 H 19.5) Fabric: Kyler Seamist with optional contrast buttons and under panels in Kyler Cobblestone

• FRONT COVER. Brooklyn Chair V916-CH. (W 25 D 35 H 33) Fabric: Kimoni Natural. Finish: Faux Bois Luxe. Phoebe Chest P714H-LX. (W 42 D 20 H 36) Finish: Luxe. Two Doors with Two Interior Adjustable Shelves. White Bronze Ferrules and Hardware. Raffia Wrapped Doors.

BACK COVER. Dune Bachelors Chest P806H-UV. (W 48.25 D 22.25 H 35.75) Finish: Cavallo. Hardware and Ferrules in White Bronze (also available with Abaca wrapped hardware). One Drawer. Two Doors.





◆ ABOVE: Herman Round Cocktail Table 8350C (Compendium). (H 18.5 Diameter 45.5) Scagliola Top. French Gate Hammered Metal Base. Evelyn Sectional (details below). Herman End Table 8350E (Compendium). (H 26.25 Diameter 22.5) Scagliola Top. French Gate Hammered Metal Base.

© LEFT: Ember Spot Tables P135EE-WI (2). (W 12 D 12 H 24) Finish: Arctic Trace. Evelyn Sectionals (2): Evelyn Left Arm Chair V898-LAC (W 39.5 D 44 H 33.5); Evelyn Quarter Turn V898-QTR (W 55 D 36.5 H 34); Evelyn Right Arm Chair V898-RAC (W 39.5 D 44 H 33.5). Fabric: Justify Smoke; two standard 24" throw pillows (square corner lip stitch) in Libba Graphite and two standard 21" throw pillows (square corner lip stitch) in Vault Slate. Herman Round Cocktail Table 8350C (Compendium). (H 18.5 Diameter 45.5) Scagliola Top. French Gate Hammered Metal Base.

EVELYN HAS CURVE APPEAL.

Create your own curvaceous Evelyn sectional with these seven configurable pieces.



Left Arm Loveseat V898-LALW 63.5 D 48 H 33.5
One 24", Two 21" Throws



Right Arm Loveseat V898-RAL W 63.5 D 48 H 33.5 One 24", Two 21" Throws



Corner Chair V898-CC W 55.5 D 55.5 H 34 One 24", Two 21" Throws



V898-LAC W 39.5 D 44 H 33.5



One 24", One 21" Throws One 24", One 21" Throws

Armless Chair V898-AC W 32 D 36.5 H 34

V898-QTR W 55 D 36.5 H 34



CREATE SOME TABLE TALK.

Pair these alternate occasional tables with our upholstery to create a look your guests will be talking about.



BRIGHAM COCKTAIL TABLE P507C W 44 D 44 H 17 Chiseled Agaria Marble Top. Metal Base in Brigham Brass.



NOVA ROUND COCKTAIL TABLE BASE P665C
(Make It Yours Occasional Tables)
H 18 Diameter 43
Acrylic Base. Polished Stainless

Accents. Shown with optional GL-C Glass Top (additional charge).



NOVA ROUND END
TABLE BASE P665E
(Make It Yours Occasional Tables)
H 24 Diameter 23
Acrylic Base. Polished
Stainless Accents. Shown with
optional FB-E Luxury Composite
Top in Sparrow Finish
(additional charge)

(additional charge).



HERMAN ROUND COCKTAIL TABLE 8350C (Compendium) H 18.5 Diameter 45.5 Scagliola Top. French Gate Hammered Metal Base.



(Compendium)
H 26.25 Diameter 22.5
Scagliola Top. French Gate
Hammered Metal Base.




AXIS ROUND COCKTAIL TABLE L102C

H 17 Diameter 48
Glass Top. Wood Base.
White Bronze Accents.
Shown in Casa Blanca Finish.



● LEFT: Aubree Hexagon Waterfall Skirt Ottomans V499W-OT (2). (W 18.5 D 18.5 H 19.5) Fabric: Kyler Seamist with optional* contrast buttons and under panels in Kyler Cobblestone. Evelyn Sectional: Evelyn Left Arm Loveseat V898-LAL (W 63.5 D 48 H 33.5); Evelyn Corner Chair V898-CC (W 55.5 D 55.5 H 34); Evelyn Right Arm Loveseat V898-RAL (W 63.5 D 48 H 33.5). Fabric: Kennelly Snow; three standard 24* throw pillows (square corner lip stitch) in Taino Pearl Grey; three standard 21* throw pillows (square corner lip stitch) in Taino Quartz. Dell Rey Round Cocktail Table P402C. (W 48 D 48 H 18) Finish: Moonstruck. Wood Top and Shelf. Acrylic Lees. Plated Brass Ferrules. Dell Rey Lamp Table Wood Top and Shelf. Acrylic Legs. Plated Brass Ferrules. **Dell Rey Lamp Table P402L.** (W 25 D 25 H 24) Finish: Moonstruck. Wood Top and Shelf. Acrylic Legs. Plated Brass Ferrules. *Optional charges may apply.









▼ TOP: Fritz Chairs V1103-CH (2). (W 32.5 D 33.5 H 33.5) Fabric: Irene Snow. Finish: Silverthorne. Rattan Mesh on inarms, outarms, inback and outback. Ava Cocktail Table P241C. (W 42 D 42 H 18) Finish: Flaxen Stone. Brandt Bench Seat Extended Sofa V866-1ES. (W 106.5 D 41 H 34) Fabric: Impala Oat; two standard 20' throw pillows (square corner lipstitch) in Andre Citron (upcharge: above grade 60); two extra* MP8 pillows in Kiwi Tropical; two extra* MP822 pillows in Vault Citron. Finish: Arles. Exposed Wood Frame. Spiral Spot Table P548EE. (H 24 Diameter 16) White Travertine Slabs. Dune Bachelors Chest P806H-UV. (W 48.25 D 22.25 H 35.75) Finish: Cavallo. Hardware and Ferrules in White Bronze (also available with Abaca wrapped hardware). One Drawer. Two Doors. *Optional charges may apply.

Diameter 18) Finish: Luxe. Brandt Bench Seat Extended Sofa V866-1ES (back view; details above). Soleil Oval Cocktail Table P555C-LX. (W 50 D 32 H 18.5) Finish: Luxe. Fritz Chair V1103-CH (details above).

OPPOSITE PAGE: Fritz Chair V1103-CH (back view).
(W 32.5 D 33.5 H 33.5) Fabric: Irene Snow. Finish: Silverthorne.
Rattan Mesh on inarms, outarms, inback and outback.








◆ TOP: Knole Chair V356-CH. (W 30 D 37.5 H 35.5) Fabric: Keira Gold. Finish: Flaxen Stone. Exposed Wood Back Border. Dendra Bar Cabinet 8533BC (Compendium). (W 34 D 20 H 60) Finish: MIY Paint, Antiqued Dark Gloss in Benjamin Moore 2148-20 Thyme. Hardware in Antique Bronze Hardware. Wooden Door and Drawer Fronts. Interior Mirror Back Panel. Interior Lights. One Adjustable Glass Shelf. Two Interior Drawers. Millie Lamp Tables P776L (2). (H 26 Diameter 24) Finish: Flaxen Stone. Mesh Rattan with Glass Top. Knole Sofa V356-2S. (W 97 D 37.5 H 35.5) Fabric: Vikki Caramel; two standard 21* throw pillows (square corner lipstitch) in Skye Multi (upcharge-fabric above grade 60). Finish: Flaxen Stone. Millie Rectangular Cocktail P776CR-FM. (W 58 D 24 H 18) Finish: Film Noir. Mesh Rattan Bottom Shelf. Inset Glass Top.

● LEFT: Knole Chair V356-CH. (W 30 D 37.5 H 35.5) Fabric: Keira Gold. Finish: Flaxen Stone. Exposed Wood Back Border. Millie Lamp Table P776L. (H 26 Diameter 24) Finish: Luxe. Mesh Rattan with Glass Top. Knole Sofa V356-2S. (W 97 D 37.5 H 35.5) Fabric: Vikki Caramel; two standard 21" throw pillows (square corner lipstitch) in Everson Mustard and Worthy Citrus. Finish: Flaxen Stone.

● OPPOSITE PAGE: Knole Sofa V356-2S. (W 97 D 37.5 H 35.5) Fabric: Vikki Caramel; two standard 21* throw pillows (square corner lipstitch) in Skye Multi. Finish: Flaxen Stone. Millie Rectangular Cocktail P776CR-FM. (W 58 D 24 H 18) Finish: Film Noir. Mesh Rattan Bottom Shelf. Inset Glass Top. Millie Lamp Table P776L. (H 26 Diameter 24) Finish: Flaxen Stone. Mesh Rattan with Glass Top.







◆ ABOVE: Finch Spot Table P234EE. (H 18 Diameter 14) Finish: Furned Grey Oak. Brass Top Rim. Gold Paint on Plinth Base. Kent Sofa V1155-S. (W 96 D 37 H 31.5) Fabric: Kyler Hopsack; two standard 21* throw pillows (square corner lipstitch) in Lily Pad Pastel (upcharge-fabric above grade 60); two extra* MPS22 pillows in Vault Citron (optional*: omit welt). Finish: Arles. Finch Round Cocktail P234C. (H 18 Diameter 42) Finish: Furned Natural Oak. Brass Top Rim. Gold Paint on Plinth Base. *Optional charges may apply.

Ok. Brass Top Rim. Gold Paint on Plinth Base. Kent Sofa V1155-S. (W 96 D 37 H 31.5) Fabric: Kyler Hopsack; two standard 21" throw pillows (square corner lipstitch) in Lily Pad Pastel (upcharge-fabric above grade 60); two extra* MPS22 pillows in Vault Citron (optional*: omit welt). Finish: Arles. Finch Round Cocktail Table P234C. (H 18 Diameter 42) Finish: Fumed Natural Oak. Brass Top Rim. Gold Paint on Plinth Base. Fritz Chair V1103-CH. (W 32.5 D 33.5 H 33.5) Fabric: Irene Snow. Finish: Silverthorne. Rattan Mesh on inarms, outarms, inback and outback. *Optional charges may apply.

IT IS THE GOLDEN HOUR.

Touches of gold on the Finch occasional tables accentuate their natural beauty, while also adding a sense of opulence to a room.





DUNE IS THE ESSENCE OF EASYGOING ELEGANCE.

The Dune collection offers an escape from the everyday and a return to simplicity. Its modern organic style draws inspiration from the enduring appeal of natural elements honed over time. The collection features classic, comfortable silhouettes crafted of bleached walnut and highlighted with finishes that feel comfortable and familiar. Casually elegant details such as metal ferrules, White Bronze hardware and woven Lampakanay add another layer of luxe texture. From daybreak to sunset, Dune offers the promise of a life well-lived.






◆ TOP: Alpine Chair V1154-CH. (W 24.5 D 33 H 30) Fabric: Nomad Oxford. Metal Frame in Arctic White Turnsole (no finish options). Dune Console P806S-UC. (W 84.25 D 18.25 H 30) Finish: Sugar Coat. White Bronze Ferrules.

● LEFT AND INSET: Dune Nightstands P806E-UC (2). (W 28.25 D 19.25 H 29.75) Finish: Sugar Coat. Abaca Wrapped Pull (also available with White Bronze Metal Pull). One Drawer. One Shelf. White Bronze Ferrules. Kelsey King Platform Bed T592DKPF (Tannery & Loom). (W 83 D 88 H 76) Fabric: Jarrett Natural. Bracket Legs. Finish: Havana. Aubree Hexagon Waterfall Skirt Ottoman V499W-OT. (W 18.5 D 18.5 H 19.5) Fabric: Kyler Seamist with optional* contrast buttons and under panels in Kyler Cobblestone. *Optional charges

OPPOSITE PAGE: Vivianne Arm Chair V1109WA. (W 26 D 32.5 H 38) Fabric: Lily Pad Pastel. Casters on Front Two Legs. Dune Mirror P806M-UC. (W 42 D 42 H 2.75) Finish: Sugar Coat. Dune Dresser P801D-UC. (W 76.25 D 22.25 H 35.75) Finish: Sugar Coat. Nine Drawers with Finger Groove Pulls. White Bronze Ferrules.








LEFT: Dune Dresser P806D-UD. (W 76.25 D 22.25 H 35.75) Finish: Italian Walnut. White Bronze Metal Pulls and Ferrules (also available with Abaca Wrapped Pulls). Nine Drawers. **Brooklyn Chair V916-CH.** (W 25 D 35 H 33) Fabric: Kimoni Natural. Finish: Faux Bois

BELOW: Dune Dresser P806D-UD. (W 76.25 D 22.25 H 35.75) Finish: Italian Walnut. White Bronze Metal Pulls and Ferrules (also available with Abaca Wrapped Pulls). Nine Drawers. Wissen Ottomans V994-OT (2). (W 21 D 21 H 20.25) Fabric: Sackett Dune. Finish: Harrison Gray. Dune King Bed V801KHF. (W 82 D 86.5 H 78.5) Fabric: Impala Oat. Finish: Italian Walnut. Shown with three extra* MP129 pillows in Eli Oyster. Dune Nightstands P806L-UD (2). (W 40.25 D 19.25 H 31.75) Finish: Italian Walnut. White Bronze Metal Pulls and Ferrules (also available with Abaca Wrapped Pulls). Three Drawers. *Optional charges may apply.

OPPOSITE PAGE: Dune King Bed V801KHF. (W 82 D 86.5 H 78.5) Fabric: Impala Oat. Finish: Italian Walnut. Shown with three extra* MP129 pillows in Eli Oyster. Dune Nightstand P806L-UD. (W 40.25 D 19.25 H 31.75) Finish: Italian Walnut. White Bronze Metal Pulls and Ferrules (also available with Abaca Wrapped Pulls). Three Drawers. *Optional charges may apply.



DUNE IS OFFERED IN SIX BEAUTIFUL FEATURED FINISHES.













 ${\tt CAVALLO}\,\,(UV) \qquad \qquad {\tt FRENCH}\,\,{\tt CUFF}\,\,(UF) \qquad \qquad {\tt ITALIAN}\,\,{\tt WALNUT}\,\,(UD) \qquad \qquad {\tt SUGAR}\,\,{\tt COAT}\,\,(UC)$




◆ ABOVE: Dune Mirror P806M-UV. (W 42 D 42 H 2.75) Finish: Cavallo. Dune Dresser P805D-UV. (W 76.25 D 22.25 H 35.75) Finish: Cavallo. Nine Drawers with Finger Groove Pulls. Lampakanay Wrapped Faces. White Bronze Ferrules.

● BELOW RIGHT: Dune Nightstand P805L-UF. (W 40.25 D 19.25 H 31.75) Finish: French Cuff. Three Drawers with Finger Groove Pulls. Lampakanay Wrapped Faces. White Bronze Ferrules. Kelsey King Platform Bed T592DKPF (Tannery & Loom). (W 83 D 88 H 76) Fabric: Jarrett Natural. Bracket Legs. Finish: Havana.

◆ FAR RIGHT: Dune Nightstand P801L-UV. (W 40.25 D 19.25 H 31.75) Finish: Cavallo. Three Drawers with Finger Groove Pulls. White Bronze Ferrules. Kelsey King Platform Bed T592DKPF (Tannery & Loom). (W 83 D 88 H 76) Fabric: Jarrett Natural. Bracket Legs. Finish: Havana. Duncan Leather Ottoman L874-OT. (W 24 D 18.5 H 19) Leather: Ziggy Ink. Finish: Pebble Path.













DUNE DRESSER P801D-UC W 76.25 D 22.25 H 35.75 Finish: Sugar Coat. Nine Drawers with Finger Groove Pulls. White Bronze Ferrules. No Hardware Options.



Finish: Cavallo. Nine Drawers with Finger Groove Pulls. Lampakanay Wrapped Faces. White Bronze Ferrules. No Hardware Options.




DUNE DRESSER P806D-UD W 76.25 D 22.25 H 35.75 Finish: Italian Walnut. Nine Drawers. White Bronze Metal Pulls and Ferrules (also available with Abaca Wrapped Pulls).



W 48.25 D 22.25 H 35.75 Finish: Baltic. Two Doors and One Drawer with Finger Groove Pulls. White Bronze Ferrules. No Hardware Options.



DUNE BACHELOR'S CHEST P805H-UV W 48.25 D 22.25 H 35.75
Finish: Cavallo. Two Doors and One Drawer with Finger Groove Pulls. Lampakanay Wrapped Faces. White Bronze Ferrules. No Hardware Options.



DUNE BACHELOR'S CHEST P806H-UV W 48.25 D 22.25 H 35.75
Finish: Cavallo. Two Doors and One Drawer. White Bronze Metal Pulls and Ferrules (also available with Abaca Wrapped Pulls).



DUNE NIGHTSTAND P801L-UV W 40.25 D 19.25 H 31.75
Finish: Cavallo. Three Drawers with Finger Groove Pulls. White Bronze Ferrules. No Hardware Options.



W 40.25 D 19.25 H 31.75
Finish: French Cuff. Three Drawers with Finger Groove Pulls. Lampakanay Wrapped Faces. White Bronze Ferrules. No Hardware Options.



W 40.25 D 19.25 H 31.75
Finish: Italian Walnut. Three Drawers. White Bronze Metal Pulls and Ferrules (also available with Abaca Wrapped Pulls).



DUNE NIGHTSTAND P801E-UD W 28.25 D 19.25 H 29.75 Finish: Italian Walnut. One Drawer with Finger Groove Pull.
One Shelf. White Bronze Ferrules. No Hardware Options.



DUNE NIGHTSTAND P805E-UD W 28.25 D 19.25 H 29.75 Finish: Italian Walnut. One Drawer with Finger Groove Pull.
One Shelf. Lampakanay Wrapped Faces.
White Bronze Ferrules. No Hardware Options.



DUNE NIGHTSTAND P806E-UC W 28.25 D 19.25 H 29.75 Finish: Sugar Coat. One Drawer. One Shelf.
White Bronze Ferrules. Abaca Wrapped Pull

(also available with White Bronze Metal Pull).



Finish: Italian Walnut. One Drawer. One Shelf. White Bronze Ferrules. White Bronze Metal Pull and Ferrules (also available with Abaca Wrapped Pull).

OPPOSITE PAGE: Sloan Chair V841-CH. (W 31 D 36.5 H 38) Fabric: Imani Ecru. Finish: Silverthorne. Dune King Bed V801KH. (W 82 D 86.5 H 78.5) Fabric: Justify Snow. Finish: Baltic. Shown with two extra* MP8 pillows in Everson Mustard and Worthy Citrus. Dune Nightstand P801L-UB. (W 40.25 D 19.25 H 31.75) Finish: Baltic. Three Drawers with Finger Groove Pulls. White Bronze Ferrules. *Optional charges may apply.

• ABOVE RIGHT: Dune Nightstand P801E-UW. (W 28.25 D 19.25 H 29.75) Finish: Sunwashed. One Drawer with Finger Groove Pull.







WALT WILL HAVE YOU DAYDREAMING.

The Walt bedroom collection is the epitome of refined casual elegance. Clean lines and an understated chevron pattern add a sense of modest sophistication.



W 70 D 22 H 38
Finish: Casa Blanca. Hardware in standard White Bronze (also available in Antique Bronze and Satin Brass). Six Drawers.



WALI 2-DRAWER CHEST P//4H-CB

W 36 D 19 H 29.75

Finish: Casa Blanca. Hardware in standard White Bronze
(also available in Antique Bronze and Satin Brass). Two Drawers.



W 28 D 19 H 29 Finish: Casa Blanca. Hardware in standard White Bronze (also available in Antique Bronze and Satin Brass). One Drawer. One Shelf.



WALT KING BED V774K-HF
W 82 D 85.5 H 68 Footboard: H 22.5
Finish: Casa Blanca. Walt Queen Bed V774Q-HF also available (W 68 D 85.5 H 68).



W 45 D 19 H 63.25 Finish: Casa Blanca. Hardware in standard White Bronze (also available in Antique Bronze and Satin Brass). Six Drawers.

- OPPOSITE PAGE: Walt King Bed V774K-HF. (W 82 D 85.5 H 68) Finish: Casa Blanca. Wimborne Ottomans V939-OT (2). (W 19.5 D 19.5 H 19.5) Fabric: Frisco Ocre. Walt Nightstand P774L-CB. (W 28 D 19 H 29) Finish: Casa Blanca. One Drawer. One Shelf. Hardware in White Bronze (also available in Antique Bronze and Satin Brass).
- ABOVE LEFT: Walt Dresser P774D-CB. (W 70 D 22 H 38) Finish: Casa Blanca. Hardware in standard White Bronze (also available in Antique Bronze and Satin Brass). Six Drawers.
- ABOVE RIGHT: Walt King Bed V774K-HF. (W 82 D 85.5 H 68) Finish: Moonstruck. Wimborne Ottomans V939-OT (2). (W 19.5 D 19.5 H 19.5) Fabric: Frisco Ocre. Walt Nightstand P774L-MV. (W 28 D 19 H 29) Finish: Moonstruck. One Drawer. One Shelf. Hardware in White Bronze (also available in Antique Bronze and Satin Brass).



• ABOVE: Bryson Counter Height Desk with Taper Leg HH12C (Make It Yours Home Office). (W 50 D 24 H 36) Drawer Face: Corduroy (F09). Hardware: Teardrop Ring (H12) in Brushed Nickel/Placement: One Column Centered on Each Drawer (P1). Finish: Pure White. Two Drawers. Ryder Counter Stool V66P-CS (Make It Yours Bar & Counter Stools). (W 24 D 24 H 37.5 Seat H 26) Fabric: Omega Grey White. Metal Barrel Counter Stool Base in Polished Nickel (also available in Satin Brass).

Make It Yours Home Office Desks



Choose from an assortment of desks to create your own custom home office. Add a face style for drawers, along with a hardware option and placement. Then select a personalized finish and an optional custom embellishment to create a look that is completely your own. Personalize your home office desk — make it yours.

1 CHOOSE YOW HOME OFFICE DESK STYLE.





BRYSON DESK (HH11) W 52.25 D 24 H 30 Two Drawers, Acrylic Base with Metal Accents in Brushed Nickel (BN) or Satin Brass (SB)



BRYSON DESK (HH15) W 52.75 D 24 H 31
Two Drawers, Wood Fretwork Base



BRYSON DESK (HH12) HH12 Desk: W 50 D 24 H 30.75 HH12B Bar Height Desk: W 50 D 24 H 42 HH12C Counter Height Desk: W 50 D 24 H 36 Two Drawers, Wood Taper Leg Base



BRYSON DESK (HH13) W 50 D 24 H 30 Two Drawers, Metal Geometric Base in Brushed Nickel (BN) or Satin Brass (SB)







BERKLEY DESK (HH09)

W 62.75 D 30 H 31 Three Drawers, Wood Fretwork Base

BRYSON DESK (HH14)

Two Drawers, Metal V Base in Brushed Nickel (BN) or Satin Brass (SB)









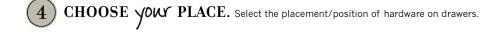




(3) CHOOSE YOUR STANDARD OR OPTIONAL PREMIUM HARDWARE. *Refer to the Vanguard website for restrictions on select face/hardware combinations.








5 CHOOSE YOUY PERSONALIZED*FINISH.










Select from hundreds of finishes — standard stain, paint or metallic paint finish, MIY paint, artisan wood finish or premium leaf finish. Customize your piece even further by $adding \ an \ optional \ embellishment \ such \ as \ highlight \ striping, \ sheen \ level \ option \ or \ distressing \ level. \ *Optional \ charges \ may \ apply.$

> VANGUARD F U R N I T U R E



Make It Yours Wyeth Wall Panel Beds

Choose a bed size, headboard-only or platform bed style, headboard height and an upholstery style. Add optional wing panels — either solid or with a floating nightstand (with face, hardware and finish options). Put the finishing touches on your bed with optional nail trim and wood finishes. Personalize your bed or headboard — make it yours.

- (1) CHOOSE YOW BED SIZE. QUEEN (V82Q) KING (V82K) CALIFORNIA KING (V82C)
- (2) CHOOSE YOMY HEADBOARD HEIGHT. 67" HEIGHT (A) 75" HEIGHT (B)
- 3 CHOOSE YOUR HEADBOARD UPHOLSTERY APPLICATION. Not available in leather.







PLAIN (P)

BISCUIT TUFTED (B)

CHANNELED (C)

- (4) CHOOSE YOW BED STYLE. HEADBOARD ONLY (H) PLATFORM BED (HF) Note: Platfform beds standard with block legs. Headboard only and wings ship standard with wall mount.
- ADD OPTIONAL WING PANELS (with or without power access*).







FLOATING NIGHTSTAND.

ADD OPTIONAL WING PANELS WITH





Size: W 41 D 4 H 67 Without Power Access: Left Wing (V41APLWG) Right Wing (V41APRWG) With Power Access*: Left Wing (V41APLPW)

Size: W 41 D 4 H 75 Without Power Access: Left Wing (V41BPLWG) Right Wing (V41BPRWG) With Power Access*: Left Wing (V41BPLPW) Right Wing (V41BPRPW)

BISCUIT TUFTED WING

Size: W 41 D 4 H 67 Without Power Access: Left Wing (V41ABLWG) Right Wing (V41ABRWG) With Power Access*: Left Wing (V41ABLPW) Right Wing (V41APRPW) Right Wing (V41ABRPW)

> Size: W 41 D 4 H 75 Without Power Access: Left Wing (V41BBLWG) Right Wing (V41BBRWG) With Power Access*: Left Wing (V41BBLPW) Right Wing (V41BBRPW)

CHANNELED WING

Size: W 41 D 4 H 67 Without Power Access: Left Wing (V41ACLWG) Right Wing (V41ACRWG) With Power Access*: Left Wing (V41ACLPW) Right Wing (V41ACRPW)

Size: W 41 D 4 H 75 Without Power Access: Left Wing (V41BCLWG) Right Wing (V41BCRWG) With Power Access*: Left Wing (V41BCLPW) Right Wing (V41BCRPW)

BISCUIT TUFTED WING PLAIN WING WITH FLOATING **NIGHTSTAND**

Standard with Power Access*

Size: W 41 D 4 H 67 Left Wing (V41APLNW) Right Wing (V41APRNW)

Size: W 41 D 4 H 75 Left Wing (V41BPLNW)

WITH FLOATING **NIGHTSTAND**

Standard with Power Access*

Size: W 41 D 4 H 67 Left Wing (V41ABLNW) Right Wing (V41ABRNW)

Size: W 41 D 4 H 75 Left Wing (V41BBLNW)

Size: W 41 D 4 H 67 Left Wing (V41ACLNW) Right Wing (V41ACRNW)

CHANNELED WING

WITH FLOATING

NIGHTSTAND

Standard with

Power Access*

Size: W 41 D 4 H 75 Left Wing (V41BCLNW) Right Wing (V41BPRNW) Right Wing (V41BBRNW) Right Wing (V41BCRNW)

FLOATING NIGHTSTAND: W 36.5 D 18 H 9

Includes grommet for cord access in Brushed Nickel, Flat Black or Satin Brass.

*Note: Power outlet is located in the center of the wing panel, 18" from the base.

OPPOSITE PAGE: Wyeth King Platform Bed V82KBBHF. (W 82 D 87 H 75) Biscuit Fabric: Vandett Flax. Finish: Silverthorne. Wyeth Right Biscuit Tufted Wing with Floating Nightstand V41BBRNW. (W41 D 4 H 75) Fabric: Vandett Flax. Floating Nightstand: Drawer Face: Grass Cloth (F12), Hardware: Acrylic Bar Horizontal (H19) in Satin Brass/Placement: One Column Centered on Drawer (P1), Finish: Silverthorr

MAKE IT YOURS WYETH WALL PANEL BEDS

7 CHOOSE YOUY STANDARD OR PREMIUM FACE FOR THE OPTIONAL NIGHTSTAND (if applicable).

Overlay designs are applied to the face of each drawer front

STANDARD DRAWER FACE OPTIONS



PREMIUM DRAWER FACE OPTIONS (additional charge)



(8) CHOOSE YOUY STANDARD OR OPTIONAL PREMIUM HARDWARE FOR THE OPTIONAL NIGHTSTAND (if applicable).





9 CHOOSE YOUY HARDWARE PLACE FOR THE OPTIONAL NIGHTSTAND (if applicable). Select the placement/position of hardware on drawers.



One Column Centered on Each Drawer (P1)

*Optional charges apply.

Two Columns Equally Offset from Center on Each Drawer (P2)

(11) CHOOSE A PERSONALIZED WOOD FINISH FOR THE BLOCK LEGS AND OPTIONAL NIGHTSTAND.

Select a personalized finish option for exposed wood legs and the optional nightstand (if applicable). Vanguard offers hundreds of finish options — standard stains, paints or metallic paints, Make It Yours® paints, artisan wood finishes or premium leaf finishes. Customize your style even further by adding an optional* embellishment such as highlight striping, sheen level option (from flat to gloss) or distressing level.

(10) ADD OPTIONAL NAIL TRIM ON PLAIN AND BISCUIT TUFTED STYLES.

Nail trim is optional with a charge on plain and biscuit tufted styles in #9, #54 and #52 sizes in the finishes shown. Standard nail placement is single row on headboard and wing panel perimeter and base of footboard and rails.





VANGUARD°



F U R N I T U R E



● ABOVE: Clio Chairside Table 8206E (Compendium). (W 13.25 D 24 H 24.5) Brushed Brass Metal Base. Stone Top. McKinley Chair V381-CH. (W 30 D 32 H 34.5) Fabric: Eli Oyster. Finish. Silverthorne. Axis Three-Drawer Chests L100H (2). (W 32 D 18 H 29) Finish: Woodcliff. Three Drawers. White Bronze Hardware. Luxury Composite Accents. Wyeth Left Channeled Wing Panel V41BCLWG. (W 41 D 4 H 75) Fabric: Henri Dove. Wyeth King Platform Bed V82KBCHF. (W 82 D 87 H 75) Channeled Headboard. Fabric: Henri Dove. Finish: Brownstone. Wyeth Right Channeled Wing Panel V41BCRWG. (W 41 D 4 H 75) Fabric: Henri Dove. Make It Yours Benches V22UJAPN (2). Fabric: no longer available. Taper Foot. Non-Storage. Wood Molding: Plain Square with double welt above molding. Plain Top. Finish: Marquis. *Optional charges may apply

● BELOW: Gottfried Side Table CC07C (Make It Yours Bedroom). (W 41.25 D 19 H 31.75) One Drawer. Glass Shelf. Base: Saber Leg (C). Drawer Face: Premium* Bone Chevron (F17). Hardware: Teardrop Ring (H12) in Satin Brass/Placement: One Column Centered on Drawer (P1). Finish: Ivory Dust. Wyeth Left Biscuit Tufted Wing Panel V41BBLWG. (W 41 D 4 H 75) Fabric: Teeters Cloud. Wyeth King Platform Bed V82KBBHF. (W 82 D 87 H 75) Biscuit Tufted Headboard. Fabric: Teeters Cloud. Finish: Moonstruck. Shown with three extra* MP129 pillows in Sweet Bird Blushy; one extra* MPS20 pillow in Becca Blush; and one extra* MPS20 pillow in Inspiring Quartz. Wyeth Right Biscuit Tufted Wing Panel V41BBRWG. (W 41 D 4 H 75). Fabric: Teeters Cloud. McKinney Side Table CC03C (Make It Yours Bedroom). (W 41.25 D 19 H 31.75) Three Drawers. Base: Saber Leg (C). Drawer Face: Premium* Bone Chevron (F17). Hardware: Teardrop Ring (H12) in Satin Brass/Placement: One Column Centered on Each Drawer (P1). Finish: Ivory Dust, *Optional charges may apply.









● ABOVE TOP: Leda Chair V4008-CH (*Barry Goralnick*). (W 29 D 35.5 H 43.5) Fabric: Clacker Gray. Finish: Pebble Path. Vance Spot Table P716EE. (W 12 D 12.75 H 22.25) Glass Top Shelf. Cream Marble Block. Antique Brass Metal Base. Santa Cruz Console P738S. (W 79 D 14 H 30) White Marble Slab Top. Dark Bronze Metal Base.

 ABOVE BOTTOM: Santa Cruz Cocktail Table P738CR. (W 45 D 45 H 17) White Marble Slab Top. Dark Bronze Metal Base.

◆ LEFT: Santa Cruz Lamp Table P738L. (W 25 D 25 H 25) White Marble Slab Top. Dark Bronze Metal Base. Envision Sectional: Envision Left Arm Sofa VA4LASCF (W 72.5 D 41 H 39); Envision Right Arm Corner Sofa VA4RCSCF (W 89.25 D 41 H 39). Sloped Arms. Box French Seam. Fabric: Izod Porcelain; three standard 21* throw pillows (square corner lipstitch) in Boynton Taupe (upcharge-fabric above grade 60); four extra* MPS22 pillows in Verly Mink. Wood Block Legs. Finish: Fossil. Santa Cruz Cocktail Table P738CR. (W 45 D 45 H 17) White Marble Slab Top. Dark Bronze Metal Base. Wallace Etagere P220EG-AA. (W 46 D 14 H 84) Finish: Amarone. Four Fixed Glass Shelves. Satin Brass Plated Metal Frame and Hardware. One Drawer. *Optional charges may apply.


ENVISION

home. life. style. fashion.

Envision is a fashion-forward collection, driven by comfort, edited for style and refined for longevity. It is an elegant, supremely comfortable and visually impressive upholstery collection that is the new benchmark in luxury seating. Every arm style, seam detail, base option, dimension and configuration has been thoughtfully developed to provide ultimate comfort and endless customization options. Form and function meld to allow you to truly Envision your...home, life, style and fashion.

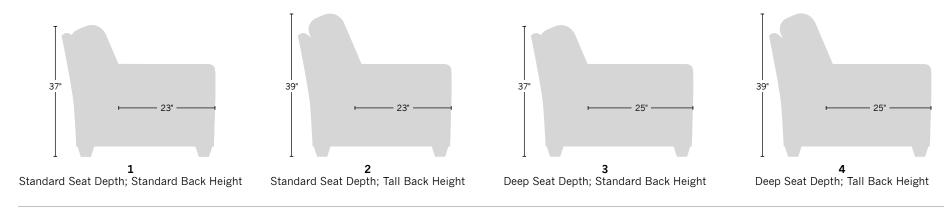
CHOOSE A FABRIC (V) OR LEATHER (L).

CHOOSE AN ARM STYLE.



CHOOSE A SEAT DEPTH AND BACK HEIGHT. Note: Back heights include the base (all base styles are 3" height).

AS Armless Sofa



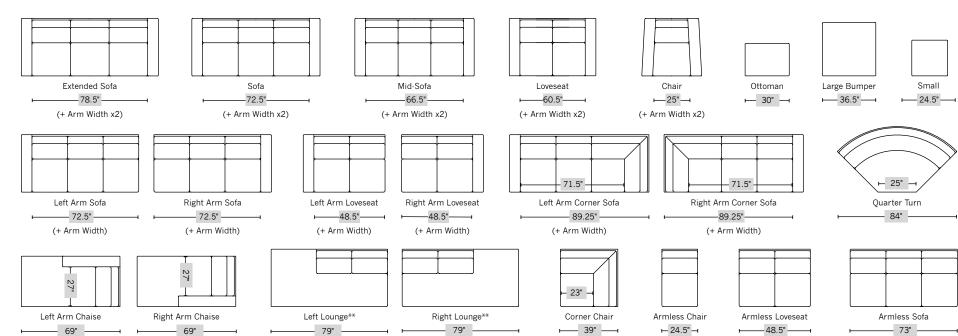
СН	OOSE A SILHOUET	TE. For	downloadable quarter-scale template	es of all style	es, go to www.vanguardfurniture.com/pa	ges/Sch	ematics.
ES1	Extended Sofa (Bench Seat)*	L2	Loveseat (2 Cushions)*	AS1	Armless Sofa (Bench Seat)	RL1	Right Arm Loveseat (Bench Seat)
ES2	Extended Sofa (2 Cushions)*	С	Chair*	LAH	Left Arm Chaise	RAS	Right Arm Sofa
ES3	Extended Sofa (3 Cushions)*	SW	Swivel Chair (no base options)	LAL	Left Arm Loveseat	RA1	Right Arm Sofa (Bench Seat)
S1	Sofa (Bench Seat)*	SWP	Swivel Chair (Plinth Base)	LL1	Left Arm Loveseat (Bench Seat)	RCS	Right Arm Corner Sofa
S2	Sofa (2 Cushions)*	ОТ	Ottoman	LAS	Left Arm Sofa	RC1	Right Arm Corner Sofa (Bench Seat)
S3	Sofa (3 Cushions)*	CC	Corner Chair	LA1	Left Arm Sofa (Bench Seat)	LG	Left Lounge
MS1	Mid-Sofa (Bench Seat)*	AC	Armless Chair	LCS	Left Arm Corner Sofa	RG	Right Lounge
MS2	Mid-Sofa (2 Cushions)*	ALS	Armless Loveseat	LC1	Left Arm Corner Sofa (Bench Seat)	QTR	Quarter Turn
MS3	Mid-Sofa (3 Cushions)*	AI 1	Armless Loveseat (Bench Seat)	RAH	Right Arm Chaise	SB	Small Rumper

RAL Right Arm Loveseat

Large Bumper


* Available as Armless Standalone (upholstered all sides,

L1 Loveseat (Bench Seat)*



^{**}NOTE: Left Lounge (LG) and Right Lounge (RG) only available with bench seat configurations.

CHOOSE A BACK PILLOW AND SEAM DETAIL. Seat cushions are boxed with the same seam detail (illustrations shown below).



CHOOSE A BASE. Note: Bases are customized to match the arm style selected; therefore, base widths and depths will vary as noted below. All bases are 3" height.

	F Acrylic Leg (additional charge)	F Metal Block Leg (Brushed Nickel or Satin Brass) (additional charge)	F Wood Taper Leg	F Wood Block Leg	F Plinth Base (additional charge)
Arms B, C, D, F B = 4" wide C = 3" wide D = 3.5" wide F = 4" wide	Taper	Taper			
Arm A 6" wide	Block	Block			
Arms E, G 10.5" wide	Block	Block			

CHOOSE A PERSONALIZED WOOD FINISH (if applicable).

Select a personalized finish option for any exposed wood areas. Vanguard offers hundreds of finish options — standard stains, paints or metallic paints, Make It Yours® paints, artisan wood finishes or premium leaf finishes. Customize your style even further by adding an optional* embellishment such as highlight striping, sheen level option (from flat to gloss) or distressing level. *Optional charges apply.



CHOOSE AN OPTIONAL* NAIL TRIM.

Nail trims and nail bands are optional* at the base of all Envision styles. The size, finish and spacing of nails must be indicated on the order. Refer to the Price List for a complete list of nail trims and band options. *Optional charges apply.



CHOOSE A STANDARD OR OPTIONAL* PREMIUM CUSHION.

All styles are standard with Envision Down or Envision Spring Down seat cushions. *Optional premium seat cushions (Bliss Down, Bliss Spring Down) are available for an additional charge. Refer to the Price List for more information.





EASE A Way of Life

STOCKED EASE

SELECT ANY STOCKED EASE FRAME SHOWN BELOW

SELECT FROM THE FIVE PERFORMANCE ■ FABRICS SHOWN BELOW

ADD THE STANDARD ROUND TAPERED WOOD LEG IN FLAXEN STONE FINISH















DOVE MODULAR SECTIONAL

T2V110-AC Armless Chair (W 33.5 D 36.5 H 34.5) (Jack Linen) T2V110-CC Corner Chair (W 36.5 D 36.5 H 34.5) (Jack Linen) T2V110-B Bumper (W 33.5 D 33.5 H 19.5) (Jack Linen)



WYNNET4V155-1S Sofa (W 82 D 38 H 34) (*Tatz Natural*) T4V155-SW Swivel Chair (W 31.5 D 38 H 34) (Tatz Natural)



JOSIE

T2V157-2S Sofa (W 86.5 D 40 H 34) (Jack Linen) T2V157-CH Chair (W 31.5 D 40 H 34) (Jack Linen) Available in all five performance fabrics.



T3V150-2S Sofa (W 86 D 37 H 33) (Village Ink) T3V150-CH Chair (W 31.5 D 37 H 33) (Village Ink)



CORA

T1V156-S Sofa (W 82 D 39 H 32) (Callaloo Cotton)
T1V156-SW Swivel Chair (W 29 D 39 H 32) (Callaloo Cotton)



ADDIE

T2V161-P Pull Out Sleeper Sofa (W 89.5 D 36.5 H 34) (Jack Linen) Available in Jack Linen (T2) fabric only. No leg options



SELECT ANY STOCKED EASE FRAME SHOWN BELOW IN KIPRI SNOW PERFORMANCE FABRIC



LUCCA T7V159-2S Sofa (W 95 D 44 H 36.5)

T7V159-CH Chair (W 43.5 D 42.5 H 36.5) (not shown)



LUCCA MODULAR SECTIONAL

T7V159-LCM Left Corner Module (W 73 D 44 H 36.5) T7V159-RCM Right Corner Module (W 73 D 44 H 36.5) T7V159-AC Armless Chair (W 29.5 D 44 H 36.5) T7V159-UT Upholstered Table (W 18 D 44 H 24) T7V159-B Bumper (W 43.5 D 29.5 H 19)



TAILORED EASE AND CUSTOM EASE ALSO AVAILABLE.

Refer to www.vanguardfurniture.com or the Price List for more information.







TOP: Addie Pull Out Sleeper Sofa T2V161-P (Stocked Ease). (W 89.5 D 36.5 H 34) Fabric: Jack Linen. Shown open. Corinthian Club Upholstered Floor Mirror 9404-MI (Thom Filicia Home). (W 48.5 D 2.5 H 93.5) Fabric: Taino Black. Nail Trim: optional* #9 in French Natural Brass (outside edge of frame).

O BOTTOM RIGHT: Nota Ottoman V105-OT (Custom Ease). (W 22 D 22 H 19.5) Fabric: Village Pewter. Finish: Fossil. Addie Pull Out Sleeper Sofa T2V161-P (Stocked Ease). (W 89.5 D 36.5 H 34) Fabric: Jack Linen. Shown closed. Corinthian Club Upholstered Floor Mirror 9404-MI (Thom Filicia Home). (W 48.5 D 2.5 H 93.5) Fabric: Taino Black. Nail n: optional* #9 in French Natural Brass (outside edge of frame). *Optional charges may apply


O LEFT: Lucca Two Seat Sofa T7V1592S (Stocked Ease). (W 89.5 D 36.5 H 34) Fabric: Kipri Snow. Ember Spot Table P135EE-GK. (W 12 D 12 H 24) Finish: Grey Wisp.








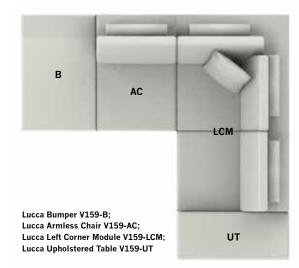
LIVE WITH LUCCA... YOUR WAY.



Lucca Bumper V159-B; Lucca Left Corner Module V159-LCM; Lucca Upholstered Table V159-UT; Lucca Right Corner Module V159-RCM; Lucca Armless Chair V159-AC

◆ ABOVE: Lucca Sectional (Stocked Ease): Lucca Left Corner Module T7V159LCM (W 73 D 44 H 36.5); Lucca Bumpers T7V159-B (2) (W 43.5 D 29.5 H 19); Lucca Upholstered Tables T7V159UT (2) (W 18 D 44 H 24); Lucca Right Corner Module T7V159RCM (W 73 D 44 H 36.5); Lucca Armless Chair T7V159AC (W 29.5 D 44 H 36.5). Fabric: Kipri Snow; two standard 21" throw pillows (square corner plain stitch).





STOCKED DINING SEATING

MARRIED BAR & COUNTER STOOL STYLES WITH PERFORMANCE FABRICS





INDEX PORCELAIN

CASA BLANCA



RYDER
T1V66-BS Bar Stool
W 24 D 24 H 43.5 Seat H 32
T1V66-CS Counter Stool
W 24 D 24 H 37.5 Seat H 26



CHARLEY
T1V67-BS Bar Stool
W 24 D 25 H 42.5 Seat H 33
T1V67-CS Counter Stool
W 24 D 25 H 36.5 Seat H 27



EMMETT T1V68-BS Bar Stool W 24.75 D 23 H 42.25 Seat H 32 T1V68-CS Counter Stool W 24.75 D 23 H 36.25 Seat H 26



IAN
T1V69-BS Bar Stool
W 23.5 D 24 H 43 Seat H 34
T1V69-CS Counter Stool
W 23.5 D 24 H 37 Seat H 28



RYDER T2V66-BS Bar Stool W 24 D 24 H 43.5 Seat H 32 T2V66-CS Counter Stool W 24 D 24 H 37.5 Seat H 26 Metal Barrel Base in Satin Brass



CHARLEY
T2V67·BS Bar Stool
W 24 D 25 H 42.5 Seat H 33 T2V67-CS Counter Stool W 24 D 25 H 36.5 Seat H 27 Metal Barrel Base in Satin Brass



T2V68·BS Bar Stool W 24.75 D 23 H 42.25 Seat H 32 T2V68-CS Counter Stool W 24.75 D 23 H 36.25 Seat H 26 Metal Barrel Base in Satin Brass



IAN T2V69-BS Bar Stool W 23.5 D 24 H 43 Seat H 34 T2V69-CS Counter Stool W 23.5 D 24 H 37 Seat H 28 Metal Barrel Base in Satin Brass



RYDER T3V66-BS Bar Stool W 24 D 24 H 43.5 Seat H 32 T3V66-CS Counter Stool W 24 D 24 H 37.5 Seat H 26
Flare Wood Base in Casa Blanca, Brushed Nickel Kickplate



CHARLEY T3V67-BS Bar Stool W 24 D 25 H 42.5 Seat H 33 T3V67-CS Counter Stool W 24 D 25 H 36.5 Seat H 27 Flare Wood Base in Casablanca, Brushed Nickel Kickplate



T3V68-BS Bar Stool W 24.75 D 23 H 42.25 Seat H 32 T3V68-CS Counter Stoo W 24.75 D 23 H 36.25 Seat H 26 Flare Wood Base in Casa Blanca, Brushed Nickel Kickplate



TAIN
T3V69-BS Bar Stool
W 23.5 D 24 H 43 Seat H 34
T3V69-CS Counter Stool
W 23.5 D 24 H 37 Seat H 28
Flare Wood Base in Casa Blanca, Brushed Nickel Kickplate



RYDER
T4V66-BS Bar Stool
W 24 D 24 H 43.5 Seat H 32
T4V66-CS Counter Stool W 24 D 24 H 37.5 Seat H 26 Retro Swivel Wood Base in Casablanca Brushed Nickel Kickplate



CHARLEY
T4V67-BS Bar Stool
W 24 D 25 H 42.5 Seat H 33
T4V67-CS Counter Stool
W 24 D 25 H 36.5 Seat H 27
Retro Swivel Wood Base in Casa Blanca,
Brushed Nickel Kickplate



T4V68-BS Bar Stool W 24.75 D 23 H 42.25 Seat H 32 T4V68-CS Counter Stool W 24.75 D 23 H 36.25 Seat H 26 Retro Swivel Wood Base in Casa Blanca, Brushed Nickel Kickplate



IAN
T4V69-BS Bar Stool
W 23.5 D 24 H 43 Seat H 34
T4V69-CS Counter Stool W 23.5 D 24 H 37 Seat H 28 Retro Swivel Wood Base in Casablanca, Brushed Nickel Kickplate





Refer to www.vanguardfurniture.com or the Price List for more information.

VANGUARD°

F U R N I T U R E



• ABOVE: Ryder Counter Stools T1V66-CS (Stocked Dining Seating) (2). (W 24 D 24 H 37.5 Seat H 26) Fabric: Index Porcelain. Metal Barrel Base in Polished Nickel.



Great design tells a story of where you've been, where you are, and where you're going.

As The Thom Filicia Home Collection for Vanguard Furniture celebrates a decade of success, we are honored to have created a collection that has done just that. The Thom Filicia Home Collection for Vanguard Furniture has a distinctively modern yet classic perspective where refined mixes with raw, industrial plays against the organic, and color, material and texture are used in thoughtful ways to create a collection with a sophisticated and authentic point of view.

The Thom Filicia Home Collection was born from Thom's desire to create home furnishings that are exceptional, accessible and designed for the way we live today. Having launched twenty introductions in the last 10 years, Thom continues to succeed in creating pieces that combine style and taste with today's desire for comfort, clarity and innovation, resulting in a collection that is both timely yet timeless. Cheers to ten years and to the next decade of design!



● ABOVE (LEFT TO RIGHT): Armory Square Banquette 9712P-BQ. (W 62.5 D 26 H 36) Fabric: Frenchie Sand; outback panel in Kodiak Cement; optional contrast welt in Nuzzle Linen. Nail Trim: optional* #9 in Black Silver (around arm pads). Finish: Stone. Schiller End Table 9105L-TO. (W 34 D 25 H 26) Finish: Stone. Wescott Extended Sofa 9085-ES. (W 105 D 40 H 31) Fabric: Kodiak Mauve; four standard 21" throw pillows (lipstitch) in Shimmy Gold. Ostrum Swivel Chair 9081-SW. (W 32.5 D 37.5 H 34) Fabric: Izod Haze. 360 Degree Swivel. Schiller Dining Table 9105T-SH. (W 96-126 D 48 H 30.25) Finish: Shaded Slate. Includes Two 15" Breadboard Extensions (not shown). *Optional charges may apply.

• OPPOSITE PAGE: Greek Peak Side Chairs 9710S (2). (W 21 D 25 H 35) Fabric: Velma Blush with optional contrast welt in Nuzzle Linen. Finish: Serendipity. Lafayette Extended Bench 9057-XBE. (W 54.5 D 20.5 H 18.5) Fabric: Axis Steel (shown railroaded upcharge) with optional contrast welt in Nuzzle Linen. Finish: Stone.





MIX AND MATCH WITH STYLE.





HOMER SIDE TABLE 9100E W 30 D 21 H 26 Finish: Midnight Mink. Black Acrylic and Satin Brass Hardware.



DELMAR SIDE TABLE 9110L W 20 D 24 H 24.25 Polished Black Marble Top. Satin Brass Frame.



NEW FIELD SIDE TABLE 9447E-SB W 30 D 20 H 23
Acrylic Posts. Glass Top and Shelf.
Satin Brass Accents.



BISHOP CONSOLE 9456S W 66 D 18 H 32 Finish: Midnight Mink. Acrylic Stretcher. Satin Brass Accents.



FENTON CONSOLE 9725S

W 72 D 15 H 32
Finish: Hampton. Adhesive Glides. Can be displayed vertically as console, or horizontally as etagere/bookcase.

● LEFT: Wescott Ottomans 9085-OT (2). (W 41.5 D 25.5 H 19) Fabric: Kodiak Cement. Schiller End Tables 9105L-TO (2). (W 34 D 25 H 26) Finish: Stone. Eastwood Upholstered Spot Table 9020-UT. (W 14.5 D 14.5 H 20.5) Fabric: Shimmy Gold. Nail Trim: standard #9 in French Natural Brass (double row on top border and legs). Wescott Extended Sofa 9085-ES. (W 105 D 40 H 31) Fabric: Kodiak Mauve; four standard 21" throw pillows (lipstitch) in Shimmy Gold. Schiller Cocktail Table 9105CS-TO. (W 54 D 54 H 17.5) Finish: Stone. Wescott Chairs 9085-CH (2). (W 43 D 40 H 31) Fabric: Kodiak Cement; two extra* MP8 pillows in Kodiak Mauve. New Field Console Table 9447S-SB. (W 66 D 17 H 32) Acrylic Posts. Glass Top and Shelf. Satin Brass Accents.



• ABOVE: Eisner Spot Table 9106E. (W 15.5 D 14 H 19.75) Finish: Stone. White Stone Top. Homer Side Tables 9100E (2). (W 30 D 21 H 26) Finish: Stone. Black Acrylic and Satin Brass Hardware. Wescott King Bed 9085K-HF. (W 86.5 D 99 H 49.5) Fabric: Naperville Ash; three extra* MPS26 pillows in Naperville Ash. Scoville Plain Side Chair 9080PS. (W 20 D 26 H 36.5) Fabric: Bennett Ebony. Finish: Wrenn. Plain Inback and Seat. Corinthain Club Leather Upholstered Floor Mirror L9404-MI. (W 48.5 D 2.5 H 93.5) Leather: Highlands Merlot. Nail Trim: optional* #9 in Sangria (outside edge of frame). Homer Desk 9100DK. (W 62 D 28 H 30) Finish: Fossil. Black Acrylic and Satin Brass Hardware. Scoville Leather Side Chair L9080S.

(W 20 D 26 H 36.5) Leather: Highlands Merlot. Finish: Pebble Path. Stitching Detail on Inback and Seat. **Rowland Chair 9078-CH**. (W 31.5 D 35 H 36) Fabric: Kodiak Moondust; one standard 14.5"x20" kidney pillow (lipstitch) in Shimmy Gold. Finish: Woodcliff. Wood Base and Arm Panels. **Optional charges may apply. Additional pieces shown are no longer available.







CHATFIELD MAKES FOR GREAT CONVERSATION PIECES.



CHATFIELD LEATHER ARMLESS CHAIR L9060-AC W 27 D 32 H 30.5 Leather: Caprone Wolf. Finish: Coventry.



W 28 D 28 H 17.25
Fabric: Naperville Ash with optional* contrast welt and rail covers in Highlands Sage Leather. Finish: Dove Gray. *Optional charges may apply.



CHATFIELD OTTOMAN 9060R-OT
W 48 D 36.5 H 17.25
Fabric: no longer available with optional* contrast welt and rail covers in Highlands Smoke Leather. Finish: Milk Paint. *Optional charges may apply.



CHATFIELD CHAISE 9060-CL W 38 D 78 H 17.25

Fabric: Kodiak Cement with optional* contrast welt and rail covers in Highlands Earth Leather; one standard 9"x33" bolster in Kodiak Cement; one standard 20" throw pillow in Shimmy Gold. Finish: Stone.

*Optional charges may apply.



CHATFIELD KING BED 9528K-HF

W 83.5 D 89.5 H 62.5 Footboard: H 16.75
Fabric: Jenner Cloud. Finish: Hampton. Biscuit Tufted Headboard.
California King Bed 9528C-HF and Queen Bed 9528Q-HF also available. King Headboard 9528K-H,
California King Headboard 9528C-H and Queen Headboard 9528Q-H also available.

• OPPOSITE PAGE: Bishop Console 9456S. (W 66 D 18 H 32) Finish: Fossil. Acrylic Stretcher. Satin Brass Accents. 9060-CL Chatfield Chaise. (W 38 D 78 H 17.25) Fabric: Kodiak Cement with optional* contrast welt and rail covers in Highlands Earth Leather; one standard 9"x33" bolster in Kodiak Cement; one standard 20" throw pillow in Shimmy Gold. Finish: Stone. Eastwood Leather Upholstered Spot Table L9020-UT. (W 14.5 D 14.5 H 20.5) Leather: Mont Blanc Storm. Nail Trim: standard #9 in French Natural Brass (double row on top border and legs). *Optional charges may apply.

• ABOVE LEFT: Shonnard Two Seat Sofa 9083W-2S. (W 95.5 D 39 H 36) Fabric: Claudette Cornflower; two standard 9"x20" arm pillows (2" plain border) and two 10"x30" kidney pillows (2" plain border) in Jenner Linen. Waterfall Skirt. Chatfield Ottoman 9060R-OT. (W 48 D 36.5 H 17.25) Fabric: Tribecca Sterling with optional* contrast rail covers in Quinn Pashmina Leather. Finish: Coventry. Scoville Leather Armless Chair L9080-AC. (W 27 D 30.5 H 31) Leather: Quinn Sky. Finish: Shaded Slate. Stitching Detail on Inhack and Seat. *Ontional charges may apply

• ABOVE RIGHT: Chatfield King Bed 9528K-HF. (W 83.5 D 89.5 H 62.5) Fabric: Vortex Grey with optional contrast welt in Nuzzle Linen; optional* contrast rail covers - fabric no longer available. Finish: Hampton. *Optional charges may apply. Side tables shown are no longer available.



In the furniture industry where designer collections are fleeting, Michael Weiss has proven to be as enduring as the classic furniture he designs.

Since the 2001 launch of his collection with Vanguard Furniture, Michael Weiss has prevailed as a leader in modern furniture design. His signature style, defined by clean lines and architectural simplicity, expresses an acute awareness of the evolution of design.

In his most recent introductions, Michael has taken inspiration from Vanguard's breadth of customization by offering a unique assortment of upholstery and case goods programs that allow customers to create custom sofas, sectionals, chairs, ottomans, benches and much more. While Michael's collection continues to elegantly evolve, his practice and discipline stay true to his original vision and dedication to modern design.














ABOVE (LEFT TO RIGHT): Kentfield Storage Cabinet W361SC-BH. (W 75 D 20 H 32) Finish: Silver Briar (case): Hampton (doors): Shagreen Inserts in Silverlake. Four Doors with optional* Shagreen Inserts. Three Adjustable Interior Shelves. One Interior Drawer Behind Two Center Doors. Pierce Chair WL1157-CH. (W 28 D 36.5 H 42) Leather: Quinn Pashmina. Finish: Amarone. Laurel End Table W216E-CB. (H 27 Diameter 28) Finish: Casa Blanca. Two Shelves. Center Glass Shelf. Langston Swivel Chair WL1156-SW. (W 36 D 37.5 H 29) Fabric: Interact Cloud. Finish: Harrison Gray. 360 Degree Swivel. Exposed Wood Base. Middleton End Table W215E-HV. (H 25 Diameter 28) Finish: Havana. Two Shelves. Grantley Two Seat Sofa W273-2S. (W 91 D 37 H 33)

OPPOSITE PAGE: Pierce Chair WL1157-CH. (W 28 D 36.5 H 42) Leather: Quinn Pashmina. Finish: Amarone. Rosco Console W336S-HM. (W 70 D 16 H 33) Finish: Hampton. Glass Top. Wood Shelf. Satin Brass Frame. Woodland Ottomans W831-OT (2). (W 21.5 D 21.5 H 20.25) Fabric (combination*): Effie Aqua on top; Iggy Chalk on sides. Nail Trim: #9 in Black Silver (top of frame, bottom of frame and uprights). Finish: Hampton. Wood Base. *Optional charges may apply





CURVES AHEAD.

Elliston features 17 frame styles that allow you to customize a perfectly curved sectional arrangement to fit your unique space whether furnishing a cozy apartment or a grand living room. Create your own Elliston sectional.







Armless Wedge W567-AW W 58 D 43 H 36

W567-LLJ W 62 D 43 H 36 W 62 D 43 H 36



Left Arm J Sofa W567-LAJ

Right Arm J Sofa W567-RAJ



Left Loveseat Lounge W567-LLG

W 59 D 43 H 36

W567-LLCL

W 68 D 43 H 36



W567-RLG

W 59 D 43 H 36







 Left Sofa Lounge W567-LG
 Right Sofa Lounge W567-RG

 W 87 D 48 H 36
 W 87 D 48 H 36









W567-RLCL W 68 D 43 H 36

Left Lounge W567-LCL W 93 D 46 H 36

Right Lounge W567-RCL







Left Inverted Loveseat Lounge W567-LILG W 72 D 43 H 36 Right Inverted Loveseat Lounge W567-RILG W 72 D 43 H 36

Left Inverted Lounge W567-LIL W 98 D 47 H 36

Right Inverted Lounge W 98 D 47 H 36

© LEFT: Pengrove Etageres W200EG-TM (2). (W 24 D 16 H 84) Six Glass Shelves. White Travertine Bottom Shelf. Black Textured Metal Frame. Kentwood Curved Consoles W207RS (2). (W 66 D 18 H 25.25) Finish (multi-surface): Woodcliff (wood); Flat Black (metal). Elliston Sectional: Elliston Left Inverted Loveseat Lounge W567LILG (W 75 D 43 H 36); Elliston Armless Wedges W567-AW (2) (W 58 D 43 H 36); Elliston Right Facing Lounge W567-RCL (W 94.5 D 46 H 36). Fabric: Tender Dove. Shown with two extra* MPS21 pillows in Village Cocoa; two extra* MP8 pillows in Grafton Indigo and one extra* MP8 pillow in Jarrett Salmon. Hadlem Side Table W314E. (W 16 D 23 H 24) Finish: Hampton. Light Bronze Plated Metal Base. Wood Top. **Wayland Round Wood Frame Ottoman W48bWFL (Wayland Custom Ottomans).** (W 48 D 48 H 20) Stationary Tray Top. Fabric: Konza Ivory. Nail Trim: optional* #9 in Black Silver (double row box head to head). Finish: Pebble Path. **Pierce Chair W1157-CH.** (W 28 D 36.5 H 42) Fabric: Joy Aluminum; Carnegie Cornflower on head rest and seat cushion with optional contrast welt in Joy Aluminum. Finish: Silver Briar. *Optional charges may apply.



STEADMAN LETS YOU PLAY ALL THE ANGLES.

● ABOVE: Haskell Ottomans W120-OT. (H 20 Diameter 19) Fabric: Volos Baltic. Finish: Hampton. Wood Base. Steadman Sectional: Steadman Left Arm Wedge Chaise W258-ALW (W 86.5 D 38.5 H 34.5); Steadman Armless Chairs W258-AC (2) (W 38 D 38.5 H 34.5); Steadman Ottoman W258-OT (W 38.5 D 38.5 H 39.5); Steadman Ottoman W258-OT (W 38.5 D 19.25 H 19) Stationary Wood Top; Fabric: Kenya Natural; five standard 17.5°x23″ kidney pillows (lipstitch) in Vortex Doe; three extra* MPS21 pillows in Boynton Navy. Nail Trim: optional #9 in Black Silver (inside back rail, sides and double row at base). Finish: Shaded Slate. Rosco Console W336S-HM. (W 70 D 16 H 33) Finish: Hampton. Glass Top. Wood Shelf. Satin Brass Frame. Pengrove Rectangle Cocktail Table W200CR. (W 56.5 D 25.25 H 19.75) White Travertine. Pengrove Bunching Cocktail Tables W200CS-TM (2). (W 23 D 20.5 H 13.75) Black Textured Metal. Glass Top. White Travertine Bottom Shelf. Hewlett Etegere W361EG. (W 96 D 16 H 84) Finish (combination*): Hampton (shelves); Moonstruck (back panels). Six Wood Shelves. Six Wood Divider Back Panels. Textured Black Metal Uprights. Langston Swivel Chair W1156-SW. (W 36 D 37.5 H 29) Fabric: Twitchy Aqua. Finish: Silver Briar. 360 Degree Swivel. Exposed Wood Base. *Optional charges may apply.



Corner Chair W258-CC

W 75 D 38.5 H 34.5



W 114 D 38.5 H 34.5



Armless Loveseat W258-ALS



Armless Chair W258-AC Bumper W2587-B W 38 D 38.5 H 34.5 W 38 D 38 H 21



Ottoman W258-OT W 38.5 D 38.5 H 19



W 19 D 38.5 H 19

Ottoman W258SO



Right Arm Chaise W258-RAH W 42.5 D 66.5 H 34.5

Left Arm Wedge Chaise W258-ALW | Right Arm Wedge Chaise W258-ARW | W 86.5 D 38.5 H 34.5 | W 86.5 D 38.5 H 34.5



W 75 D 38.5 H 34.5







● ABOVE: Mulligan Ottomans W815-OT (2). (W 20 D 20 H 18.5) Fabric: Baron Carbon. Nail Trim: optional* #9 in Black Silver nails (base). Finish: Silver Briar. Exposed Wood Base. Middleton End Table W215E-MV. (H 25 Diameter 28) Finish: Moonstruck. Two Shelves. Grantley Two Seat Sofa W273-2S. (W 91 D 37 H 33) Fabric: Keland Cotton; two standard 20* throw pillows (lipstitch) in Baron Carbon; one extra* MP8 pillow in Jessa Copper. Finish: Silver Briar. Plinth Base. Wayland Leather Square Wood Frame Ottoman WL44SWFL. (W 44 D 44 H 19) Stationary Tray Top. Leather: Xavier Sanddune. Nail Trim: optional* #9 in Black Silver (double row box head to head). Finish: Hampton. Middleton End Table W215E-HV. (H 25 Diameter 28) Finish: Havana. Two Shelves.

Bradshaw Etagere W359EG. (W 24 D 18 H 89) Finish: Dove Gray. Six Shelves. Kentfield Storage Cabinet W361SC-BH. (W 75 D 20 H 32) Finish: Silver Briar (case); Hampton (doors); Shagreen Inserts in Silverlake. Four Doors with optional Shagreen Inserts. Three Adjustable Interior Shelves. One Interior Drawer Behind Two Center Doors. Grantley Swivel Chair W273-SW. (W 37.5 D 37 H 33) Fabric (combination*): Cario Shadows (body); Jake Nickel (inarms and seat). Finish: Silver Briar. Plinth Base. 360 Degree Swivel. Pierce Leather Chair WL1157-CH. (W 28 D 36.5 H 42) Leather: Quinn Pashmina. Finish: Amarone. Graham End Table W334E-HS. (W 10 D 10 H 23) Finish: Harrison Gray. Inset Glass Top. *Optional charges may apply.

MICHAEL WEISS **ABINGDON CUSTOM UPHOLSTERY**

Choose a fabric or leather for your Abingdon style. Then select an arm option. Choose your unit style and add an optional base nail pattern. Select a custom foot/base option and add a wood finish. Create your own Abingdon upholstery style.







3 CHOOSE YOUR UNIT STYLE. Select from sofas, sectionals, chairs, ottomans and more.

S2 Sofa (2 seat cushions)*
S3 Sofa (3 seat cushions)*
MS Mid Sofa (2 seat cushions)* MS1 Mid Sofa (1 seat cushion)*
CH Chair*

OT Ottoman AC Armless Chair*
ALS Armless Loveseat (2 seat cushions)* AL1 Armless Loveseat (1 seat cushion)*
AS1 Armless Sofa (1 seat cushion)*

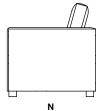
AS Armless Sofa (3 seat cushions)³ B Bumper CC Corner Chair LAH Left Arm Chaise

LHH Left Double Chaise LAL Left Arm Loveseat (2 seat cushion LL1 Left Arm Loveseat (1 seat cushion

LAS Left Arm Sofa (3 seat cushions) LA1 Left Arm Sofa (1 seat cushion) LCS Left Arm Corner Sofa (3 seat cushions LC1 Left Arm Corner Sofa (1 seat cushion)

LG Left Lounge
RAH Right Arm Chaise
RHH Right Double Chaise
RAL Right Arm Loveseat (2 seat cushions)
RL1 Right Arm Loveseat (1 seat cushion)
RAS Right Arm Sofa (1 seat cushion)
RA1 Right Arm Sofa (1 seat cushion) RA1 Right Arm Sofa (1 seat cushion)
RCS Right Arm Corner Sofa (3 seat cushions)
RC1 Right Arm Corner Sofa (1 seat cushion)

4 CHOOSE YOUR OPTIONAL BASE NAIL PATTERN. Select a #9 or #54 nail trim.



N No Optional Nails



O Single Row at Base





D Double Row at Base

CHOOSE YOUR FOOT/BASE OPTION. A base option must be specified.























Fluted Foot/

Fluted Foot









Select from hundreds of finishes — standard stain or paint finish, metallic paint, MIY paint, artisan wood finish or premium leaf finish. Customize your piece even further by adding an optional* embellishment such as highlight striping, sheen level option or distressing level. *Optional charges may apply.



© RIGHT: Langston Swivel Chair W1156-SW. (W 36 D 37.5 H 29) Fabric: Interact Cloud. Finish: Hampton. 360 Degree Swivel. Exposed Wood Base. Pengrove Etagere W200EG-TM. (W 24 D 16 H 84) Six Glass Shelves. White Travertine Bottom Shelf. Black Textured Metal Frame. Delmont Side Table W208E. (W 25.5 D 25.5 H 24) Glass Top Shelf. Two White Travertine Shelves. Black Textured Metal Frame. Abingdon Sectional: Abingdon Left Arm Loveseat W12LL10 (W 65 D 38 H 33.5); Abingdon Right Arm Double Chaise W12RHHO (W 51.5 D 67.5 H 33.5). Wide Wood Arms. Fabric: Kenya Sand; two standard 21" throw pillows (square corner lipstitch) in Vault Slate; two extra* MP8 pillows in Venecia Vanilla. Nail Trim: optional* #9 in Black Silver (single row at base). Wide Block Feet. Finish: Harrison Gray. **Pengrove End Table W202E-TM.** (W 19.25 D 18.25 H 22) White Travertine Top and Base. Black Textured Metal Frame. *Optional charges may apply.









◆ ABOVE TOP: Solaris Swivel Chair W826-SW. (W 33 D 33.5 H 34) Fabric: Knockout Sterling. Flat Base (also available with Prong Base) in Polished Nickel (also available in Satin Brass). 360 Degree Swivel. Middleton End Table W215E-MV. (H 25 Diameter 28) Finish: Moonstruck. Two Shelves.

• ABOVE BOTTOM: Summerhill Ottoman W1158-OT. (W 44.5 D 44.5 H 17) Fabric: Kessler Silver with optional contrast center border and welt in Jamba Gray. Finish: Woodcliff.





THESE SWIVELS WILL TURN HEADS.







SLADE SWIVEL CHAIR W791-SW W 35 D 31 H 32 Prong Base in Polished Nickel



SLADE SWIVEL CHAIR W794-SW W 35 D 31 H 32 Prong Base in Satin Brass



W 29 D 33.5 H 34.5 Flat Round Base in Satin Brass



RUTHERFORD SWIVEL CHAIR W222-SW RUTHERFORD SWIVEL CHAIR W222-SW W 29 D 33.5 H 34.5 Flat Round Base in Polished Nickel



RUTHERFORD SWIVEL CHAIR W809-SW W 29 D 33.5 H 34.5 Prong Base in Polished Nickel



UTHERFORD SWIVEL CHAIR W810-SW W 29 D 33.5 H 34.5 Prong Base in Satin Brass



ASHTON SWIVEL CHAIR W223-SW W 30 D 30 H 31.5 Flat Round Base in Satin Brass



ASHTON SWIVEL CHAIR W223-SW W 30 D 30 H 31.5 Flat Round Base in Polished Nickel



ASHTON SWIVEL CHAIR W811-SW W 30 D 30 H 31.5 Prong Base in Polished Nickel



ASHTON SWIVEL CHAIR W812-SW W 30 D 30 H 31.5 Prong Base in Satin Brass

• ABOVE: Solaris Swivel Chair W826-SW. (W 33 D 33.5 H 34) Fabric: Nadia Parchment. Prong Base (also available with Flat Base) in Satin Brass (also available in Polished Nickel). 360 Degree Swivel. Royce Swivel Stool W827-ST. (W 27.5 D 27.5 H 16.5) Fabric: Nadia Parchment. Prong Base (also available with Flat Base) in Satin Brass (also available in Polished Nickel). 360 Degree Swivel. Kentfield Storage Cabinet W361SC. (W 75 D 20 H 32) Finish (combination*): Moon Shadow (case); Wrenn (doors); optional* Shagreen Inserts in Silverlake. Four Doors with optional Shagreen Inserts. Three Adjustable Interior Shelves. One Interior Drawer Behind Two Center Doors. *Optional charges may apply.

O RIGHT: Slade Swivel Chair W794-SW. (W 35 D 31 H 32) Fabric: Naya Metal. Nail Trim: optional* #9 in French Natural Brass (double row at base). Prong Base (also available with Flat Base) in Satin Brass (also available in Polished Nickel). 360 Degree Swivel. **Briarwood Chest W317H.** (W 42 D 21.5 H 34) Finish: Coventry. One Adjustable Wood Shelf. Two Doors with Facet Faces. Finger Pull. *Optional charges may apply.

◆ FAR RIGHT: Briarwood 6-Drawer Chest W317D-HR. (W 75 D 18 H 33) Finish (combination*): Havana (chest); Silk Road (drawers). Six Drawers with Facet Faces. Satin Brass Hardware. Rutherford Swivel Chair W810-SW. (W 29 D 33.5 H 34.5) Fabric: Kennedy Apricot. Nail Trim: standard #9 in Black Silver (outarms, inarms, outback, in the combination of the com inback, base). Prong Base (also available with Flat Base) in Satin Brass (also available in Polished Nickel). 360 Degree Swivel. *Optional charges may apply.









SOLARIS SWIVEL CHAIR W826-SW



W 33 D 33.5 H 34 Prong Base in Polished Nickel



W 33 D 33.5 H 34 Prong Base in Satin Brass



ROYCE SWIVEL STOOL W827-ST W 27.5 D 27.5 H 16.5 Flat Round Base in Polished Nickel



Prong Base in Polished Nickel

ROYCE SWIVEL STOOL W827-ST W 27.5 D 27.5 H 16.5

Prong Base in Satin Brass

60 www.vanguardfurniture.com www.vanguardfurniture.com **61**



CHOOSE A DESK CHAIR THAT SUITS YOUR STYLE.



EVERHART SIDE CHAIR W775S W 21.5 D 29.5 H 43 1/2" nail band in Norfolk Nickel. Nail Trim: optional* #9 in Hammered
Brass (spaced 1" on base). Handle in Brushed Nickel (also available in Aged Bronze). Finish (artisan*): Eaton.
*Optional charges may apply.



EVERHART ARM CHAIR W775A W 24.5 D 29.5 H 43 Fabric: Norfolk Nickel; optional* 1/2" nail band in Norfolk Nickel. Nail Trim: optional* #9 in Hammered
Brass (spaced 1" on base). Handle in Brushed Nickel (also available in Aged Bronze). Finish (artisan*): Eaton.
*Optional charges may apply.



HANOVER SIDE CHAIR W787S W 23 D 28 H 41 Fabric: Nate Alabaster. Nail Trim: optional* #9 in Black Silver (inback, outback, base). Finish: Dove Gray.



HANOVER ARM CHAIR W787A W 25 D 28 H 41 Fabric: Nate Alabaster. Nail Trim: optional* #9 in Black Silver (inback, outback, base). Finish: Dove Gray.



PHELPS SIDE CHAIR T2W743S W 22.5 D 25 H 40 Fabric: Marcus Linen; Remmy Beige on

top inback and outback panels. Nail Trim: standard #9 in Black Silver (top and bottom of inback, outback panels



PHELPS ARM CHAIR T2W743A W 24 D 25 H 40 Fabric: Marcus Linen; Remmy Beige on

top inback and outback panels. Nail Trim: standard #9 in Black Silver (top and bottom of inback, outback panels

• ABOVE AND OPPOSITE PAGE: Radcliff Door Chest W553F. (W 39 D 19 H 35) Finish: Moon Shadow. Hardware in optional Greek Key in Brushed Nickel (also availalbe with Classic Rectangle and Concentric Ring hardware in Brushed Nickel or Satin Brass). Two Doors. Foot Base. Oberon Desk W200DK-MH. (W 64 D 28.25 H 30) Finish: Moon Shadow. Two Glass Shelves. One Wood Shelf on Bottom. Satin Brass Plinth Base. Everhart Side Chair W775S. (W 21.5 D 29.5 H 43) Fabric: Jessa Copper. Finish: Amarone. Handle in Aged Bronze (also available in Brushed Nickel).



